## RAY STREET COMPLEX HALL B

Evacuation Instructions

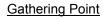


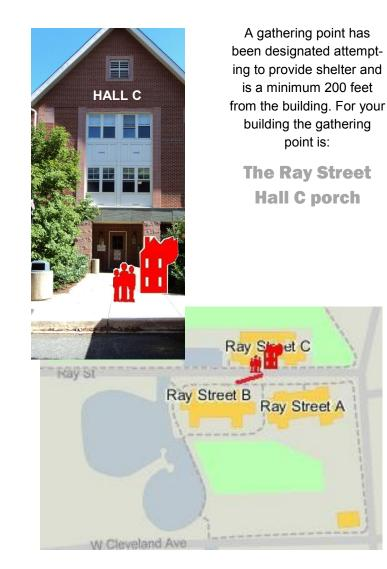
## IN CASE OF AN EMERGENCY FIRE/GAS LEAK/FLAMMABLE LIQUID SPILL/ETC

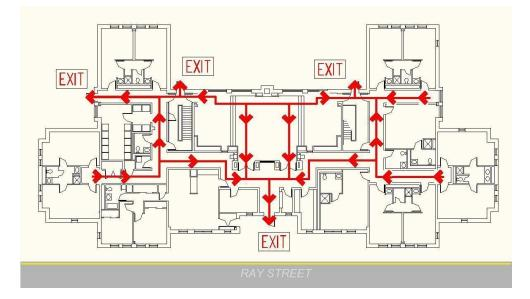
- Don't risk self evacuate the building go 200 feet from building
- Sound evacuation alarm pull fire alarm near exit verbally yell fire
- Call University Police at 831-2222, red phone or yellow emergency
  phone with push button
- Call 911

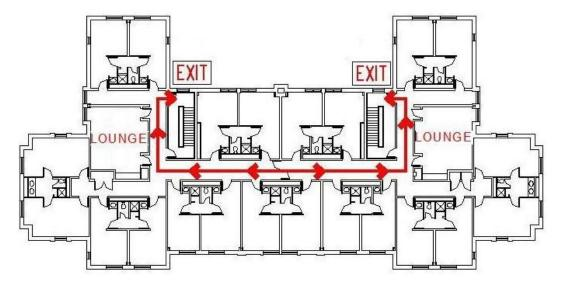
## PERSONAL SAFETY TIPS

- Know where your primary and secondary exits are at all times (memorize your evacuation plan if available)
- Locate emergency equipment before the emergency
- Use a fire extinguisher if trained and necessary—Do not delay evacuation
- Never use elevators to exit
- Feel door and knob with the back of hand to see if it is hot
- · Look for signs of smoke seepage around openings
- If door is hot or smoke seepage is present do the following:
  - Seal openings with wet towels, sheets, clothes, etc.
  - Open window(s) for ventilation if possible (do not break the glass)
  - Re-contact university police and 911(note any special needs)
  - Attract attention by yelling, hanging something from the window, etc
  - Stay low (crawl) in the room since the best air will be at the lowest point
- If you must exit through a smoke filled room or corridor, the following actions should be taken:
  - Stay as low as possible to the floor (crawl to the nearest exit)
  - Place a wet towel over your mouth and nose
  - Take short breaths
  - Keep calm and use common sense
- Never re-enter a burning building to try and save personal possessions!









2nd - 3rd Floors Evacuation Map

## 1st Floor Evacuation Map